

Utilisation and Collection of Paper for Recycling in Europe*

Collection of paper for recycling has reached **14.5 million tonnes** in the **third quarter 2016**, an increase of **1.4%** compared to the same quarter of the previous year.

Collection of paper for recycling has reached **44.2 million tonnes** in the first nine months of 2016, with a cumulative change of **0.0%** over 2015.

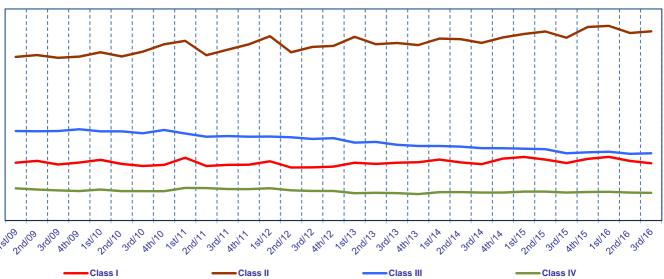
Utilisation was 12.3 million tonnes in this quarter, an increase of 0.4% compared to the same quarter of the previous year.

Utilisation of paper for recycling has reached **37.3 million tonnes** in the first nine months of 2016, increasing by **0.7%** compared to 2015.

Net Trade of paper for recycling was **2.2 million tonnes** in the third quarter 2016, an increase of **7.8%** compared to the same quarter of the previous year.

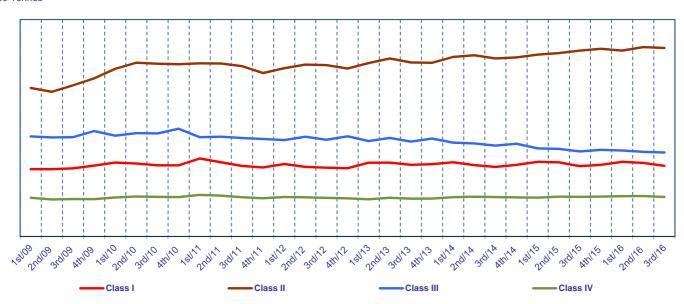
Collection of Paper for Recycling in Europe*





'000 Tonnes

Utilisation of Paper for Recycling in Europe*



^{*} Europe = EU-28 countries + Norway and Switzerland

CEPI © **2016** Please mention "CEPI statistics" as a source if you use some of the figures, tables or charts in one of your publications. This report is for CEPI Members only and can't be distributed outside the pulp and paper industry without the prior CEPI's written permission.



Utilisation, Trade and Collection of Paper for Recycling in Europe*

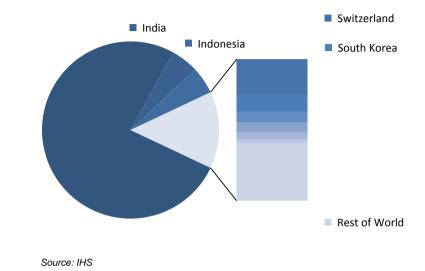
| Thousand Tonnes | 1st/15 | 2nd/15 | 3rd/15 | 4th/15 | Cumulative 9 months 2015 | 1st/16 | 2nd/16 | 3rd/16 | 4th/16 | Cumulative 9 months 2016 | % Change on Same Quarter Previous Year | Cumulative % Change on Previous Year |
|---------------------------------|---------------------------|--------|--------|--------|-----------------------------|-----------|------------|--------|--------|-----------------------------|--|--|
| | Total Paper for Recycling | | | | | | | | | | | |
| Utilisation | | | | | | | | | | | | |
| Net Trade | | | | | | | | | | | | |
| Collection | | | | | | | | | | | | |
| | | | | | | | | | | | | |
| Class I - Mixed Grades | | | | | | | | | | | | |
| Utilisation | | | | | | | | | | | | |
| Net Trade | | | | | | | | | | | | |
| Collection | | | | | | | | | | | | |
| | | | | | | | | | | | | |
| Class II - Corrugated and Kraft | | | | | | | | | | | | |
| Utilisation | | | | | | | | | | | | |
| Net Trade | | | | | | | | | | | | |
| Collection | | | | | | | | | | | | |
| | | | | | | | | | | | | |
| | | 1 | | | Class III - | Newspaper | s and Maga | zines | T | ī | | |
| Utilisation | | | | | | | | | | | | |
| Net Trade | | | | | | | | | | | | |
| Collection | | | | | | | | | | | | |
| | | | | | | | | | | | | |
| Class IV - Other Grades | | | | | | | | | | | | |
| Utilisation | | | | | | | | | | | | |
| Net Trade | | | | | | | | | | | | |
| Collection | | | | | | | | | | | | |

^{*} **Europe** = EU-28 countries + Norway and Switzerland



EU-28 Exports of Paper for Recycling by Destination - Cumulative

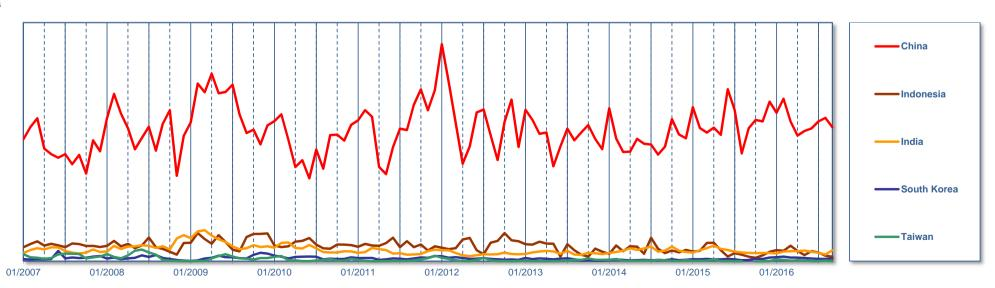
| Partner Country | Quan | itity | Sh | % Change | |
|-----------------|------|-------|------|----------|-----------|
| Tonnes | 2015 | 2016 | 2015 | 2016 | 2016/2015 |
| World | | | | | |
| China | | | | | |
| Indonesia | | | | | |
| India | | | | | |
| Taiwan | | | | | |
| South Korea | | | | | |
| Thailand | | | | | |
| Switzerland | | | | | |
| Malaysia | | | | | |
| Norway | | | | | |
| Rest of World | | | | | |



Source: IHS

EU-28 Exports of Paper for Recycling by Month

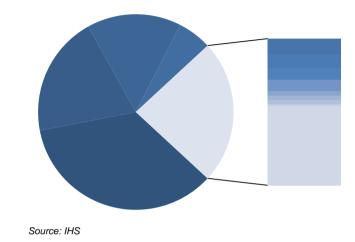
Tonnes





EU-28 Imports of Paper for Recycling by Origin - Cumulative

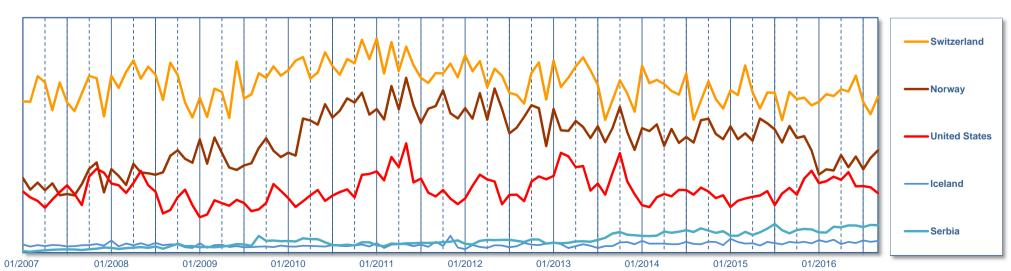
| Partner Country | Qua | ntity | Sh | % Change | |
|-----------------|------|-------|------|----------|-----------|
| Tonnes | 2015 | 2016 | 2015 | 2016 | 2016/2015 |
| World | | | | | |
| Switzerland | | | | | |
| Norway | | | | | |
| United States | | | | | |
| Iceland | | | | | |
| Russia | | | | | |
| Serbia | | | | | |
| Canada | | | | | |
| Rest of World | | | | | |



Source: IHS

EU-28 Imports of Paper for Recycling by Month

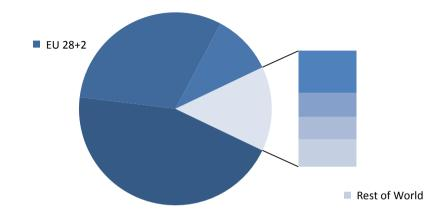
Tonnes





China Imports of Paper for Recycling by Origin - Cumulative

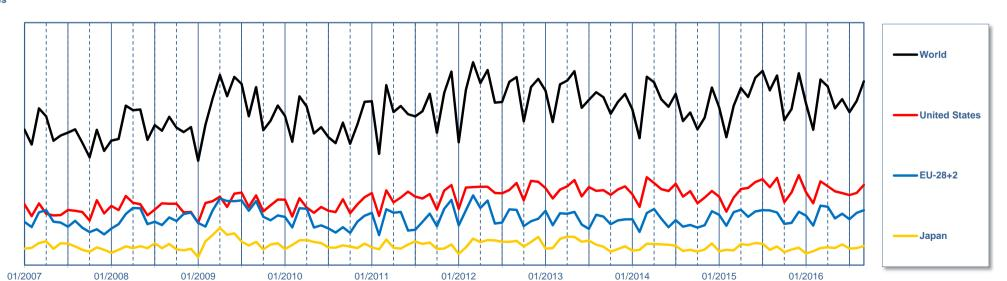
| Partner Country | Qua | ntity | Sh | % Change | |
|-----------------|------|-------|------|----------|-----------|
| Tonnes | 2015 | 2016 | 2015 | 2016 | 2016/2015 |
| World | | | | | |
| EU 28+2 | | | | | |
| United States | | | | | |
| Japan | | | | | |
| Hong Kong | | | | | |
| Canada | | | | | |
| Australia | | | | | |
| Rest of World | | | | | |



Source: IHS

Source: IHS

Tonnes

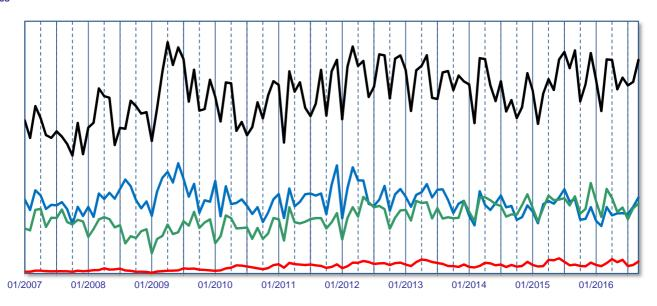


China Imports of Paper for Recycling by Month



China Imports of Paper for Recycling by Grade and by Month

Tonnes



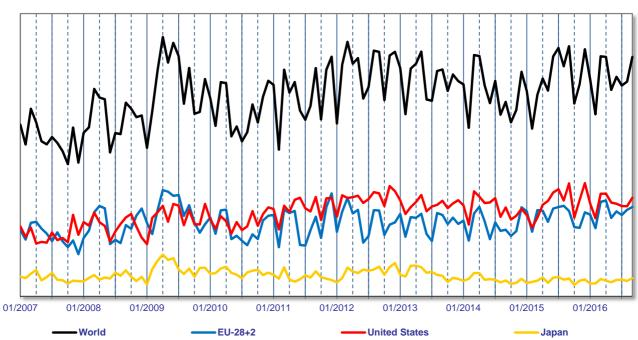
- 470710 Waste And Scrap Of Unbleached Kraft Paper Or Paperboard Or Of Corrugated Paper Or Paperboard

- 470790 Waste And Scrap Of Paper Or Paperboard, Nesoi, Including Unsorted Waste And Scrap

Source: IHS

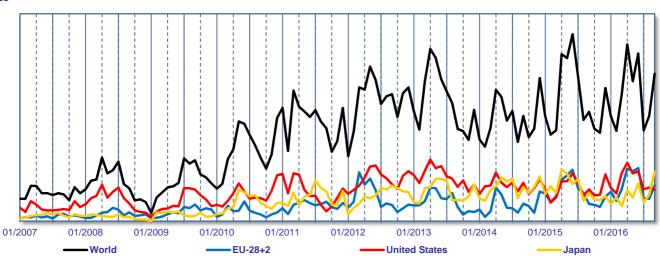
China Imports of Paper for Recycling by Origin - 470710

Tonnes



China Imports of Paper for Recycling by Origin - 470720

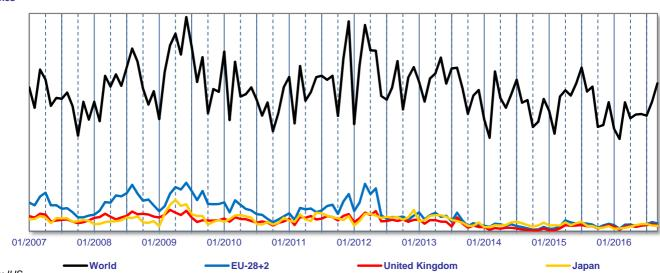
Tonnes



Source: IHS

China Imports of Paper for Recycling by Origin - 470730

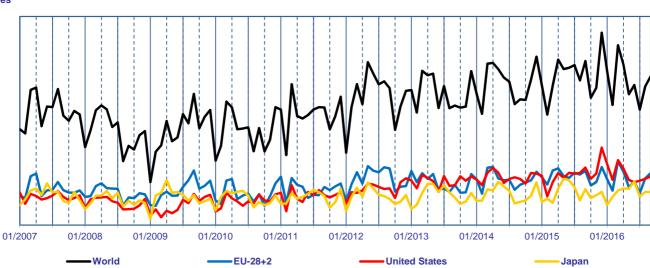
Tonnes



Source: IHS

China Imports of Paper for Recycling by Origin - 470790

Tonnes





Methodology and Classifications

Collection = utilisation + exports - imports

Classifications used

Utilisation and Collection

Class I - Mixed Grades

Class II - Corrugated and Kraft

Class III - Newspapers and Magazines

Class IV - Other Grades

Trade (CN Codes)

4707 10 - Unbleached kraft paper or paperboard or corrugated paper or paperboard

4707 20 - Other paper or paperboard made mainly of bleached chemical pulp, not coloured in the mass

4707 30 - Paper or paperboard made mainly of mechanical pulp (for example, newspapers, journals and similar printed matter)

4707 90 - Other, including unsorted waste and scrap

Corresponding

4707 10 is taken to be equivalent to Class II

4707 20 is taken to be equivalent to Class IV

4707 30 is taken to be equivalent to Class III

4707 90 is taken to be equivalent to Class I

Sources

Utilisation data is provided by the National Associations of CEPI Member Countries and is estimated by CEPI for Bulgaria, Croatia, Cyprus, Estonia, Greece, Latvia, Lithuania, Luxembourg, Malta and Switzerland (Source: Poyry).

Trade data is sourced from the Global Trade Atlas (IHS)*.